

















Portable power quality analysis center

Features

- 7" touchscreen ergonomic and intuitive graphical user interface.
- Over 10 years of recording.
- CAT IV 600 V measurement category high safety.
- All parameters according to class S high accuracy of measurements.
- Li-Ion rechargeable battery higher mobility.
- Powering from measured network reliability of measurements.
- Removable memory card recording data with no restrictions.
- Quick setup and reporting ease of use.
- Cooperation with desktop Sonel Analysis software extended data analysis.

Measured parameters

- Inrush current.
- Inverter efficiency.
- Voltages L1, L2, L3, N, PE (five measurement inputs) average, minimum, maximum and instant values within the range up to 760 V, interoperability with voltage transducers.
- Currents L1, L2, L3, N (four measurement inputs) average, minimum and maximum values, current measurement within the
 range up to 6 kA (depending on applied current clamp), interoperability with current transducers.
- Crest factors for current CFI and voltage CFU.
- Frequency within the range of 40...70 Hz.
- Active (P), reactive (Q), distortion (D) and apparent (S) power with the type of reactive power (capacitive and inductive).
- Active (E_p), reactive (E₀) and apparent (E_s) energy.
- Power factor PF, cosφ, tanφ.
- Harmonics up to the 50th order of voltage and current.
- Event logging for current and voltage along with oscillograms and half-period RMS charts.
- Energy cost calculator.
- ...and much more.
- All parameters are recorded in compliance with class S according to IEC 61000-4-30 standard

page 1/9 sonel.com



Wide range of mains to analyze

- With rated frequency 50/60 Hz
- With rated voltages: 58/100 V, 64/110 V, 110/190 V, 115/200 V, 120/208 V, 127/220 V, 133/230 V, 220/380 V, 230/400 V, 240/415 V, 254/440 V, 290/500 V, 400/690 V
- Direct current
- Systems:
 - » single-phase
 - » split-phase with common N
 - » three-phase WYE with and without N conductor
 - » three-phase Delta
 - » three-phase 2-element WYE without N conductor (Aron/Blondel)
 - » three-phase 2-element Delta (Aron/Blondel)
 - » with current and voltage transducers



Capabilities

PQM-707 is an autonomous meter allowing versatile measurement, analysis, and registration of energy network (DC and 50/60 Hz) parameters. All parameters are measured I/A/W class S of the IEC 61000-4-30 standard guaranteeing high accuracy of measurements. The **7-inch colour touchscreen** - The largest in this class of analyzers! - enables intuitive and ergonomic operation. Thanks to the built-in lithium-ion battery, the analyzer allows for efficient work during the measurement without the necessity of connecting an external AC adapter.



Displaying data

The analyzer is equipped with a readable colour touchscreen. Its **800 x 480 pixel** resolution provides both high comfort of interacting with the interface and high readability of the measurement results. **The included stylus allows you to work with dielectric gloves.**



Application

The analyzer is directed to a very wide range of users, with particular reference to the maintenance staff. Due to its mobility and autonomy, any problems occurring in the supply networks can be diagnosed on the spot. The analyzer can be used in virtually all kinds of networks with rated voltage from 54 V to 760 V - directly or indirectly via transducers. PQM-707 can be used in the field of professional power engineering, maintenance services in industrial plants, as well as among those providing services focused on network analysis.



Durable and practical casing

The casing has been designed to allow easy access to the touchscreen and all measurement and communication sockets. Folding lid protects the display from damages. Thanks to the IP51 protection degree, the device can be used in difficult conditions - it is not afraid of dust or water splashes.


page 2 / 9 sonel.com

Parameters

Parameter	Measuring range	Max. resolution	Accuracy	
Alternating voltage (TRMS)	0.0760.0 V	4 significant digits	±0.5% U _{nom}	
Crest Factor				
Voltage	1.0010.00 (≤1,65 for 690 V)	0.01	±5%	
Current	1.0010.00 (≤3.6 for I _{nom})	0.01	±5%	
Alternating current (TRMS)	depending on clamp *	0.01% I _{nom}	$\pm 0.2\%$ I $_{\rm nom}$ (error does not account for clamp error)	
Frequency	40.0070.00 Hz	0.01 Hz	±0.05 Hz	
Active, reactive, apparent and distortion power	depending on configuration (transducers, clamps)	4 significant digits	depending on configuration (transducers, clamps)	
Active, reactive and apparent energy	depending on configuration (transducers, clamps)	4 significant digits	as power error	
cosφ and power factor (PF)	0.001.00	0.01	±0.03	
tanφ	0.0010.00	0.01 depends on error of active and re		
Harmonics				
Voltage	DC, 150	as for alternating voltage True RMS	$\pm 0.15\%$ U _{nom} for m.v. < 3% U _{nom} $\pm 5\%$ m.v. for m.v. ≥ 3% U _{nom}	
Current	DC, 150	as for alternating current True RMS	±0.5% I _{nom} for m.v. < 10% I _{nom} ±5% m.v. for m.v. ≥10% I _{nom}	
THD				
Voltage	0.0100.0%	0.10	±5%	
Current	(relative to RMS value)	0.1%	±5%	
Flicker index	0.4010.00	0.01	±10%	
Unbalance factor				
Voltage and current	0.010.0%	0.1%	±0,15% (absolute error)	
Inrush current				
Current	depending on clamp *	0.01% I _{nom}	$\pm 4\%$ m.v. for m.v. ≥ 10% I _{nom} $\pm 4\%$ I _{nom} for m.v. < 10% I _{nom} (RMS _{1/2})	

m.v. - measured value

^{*} F-1A1, F-2A1, F-3A1 clamp: 0...1500 A AC (5000 A $_{\rm pp}$) • F-1A, F-2A, F-3A clamp: 0...3000 A AC (10 000 A $_{\rm pp}$) • F-1A6, F-2A6, F-3A6 clamp: 0...6000 A AC (20 000 A $_{\rm pp}$) • C-4A clamp: 0...1000 A AC (3600 A $_{\rm pp}$) • C-5A clamp: 0...1000 A AC (3600 A $_{\rm pp}$) • C-5A clamp: 0...100 A AC (3600 A $_{\rm pp}$) • C-7A clamp: 0...100 A AC (3600 A $_{\rm pp}$) • C-5A clamp: 0...100 A AC (3600 A $_{\rm pp}$) • C-5A clamp: 0...100 A AC (3600 A $_{\rm pp}$) • C-5A clamp: 0...100 A AC (3600 A $_{\rm pp}$) • C-5A clamp: 0...100 A AC (3600 A $_{\rm pp}$)



page 3 / 9 sonel.com









	C-4A	C-5A	C-6A	C-7A
	WACEGC4AOKR	WACEGC5AOKR	WACEGC6AOKR	WACEGC7AOKR
Rated current	1000 A AC	1000 A AC 1400 A DC	10 A AC	100 A AC
Frequency	30 Hz10 kHz	DC5 kHz	40 Hz10 kHz	40 Hz1 kHz
Max. diameter of	52 mm	39 mm	20 mm	24 mm
measured conductor	32 111111	39 111111	20 111111	24 111111
Minimum accuracy	≤0.5%	≤1.5%	≤1%	0.5%
Battery power	-	√	-	_
Lead length	2.2 m	2.2 m	2.2 m	3 m
Measurement category	IV 300 V	IV 300 V	IV 300 V	III 300 V
Ingress protection		IP.	40	















F-1A1 / F-1A / F-1A6
WACEGF1A10KR
WACEGF1AOKR
THE OFFICE A COLUD

F-2A1 / F-2A / F-2A6

WACEGF2A10KR
WACEGF2A6KR
WACEGF2A60KR

F-3A1 / F-3A / F-3A6

WACEGF3A10KR
WACEGF3A6KR
WACEGF3A6KR

F-2AHD

F-3AHD

	WACEGF1A10KR WACEGF1A0KR WACEGF1A60KR	WACEGF2A10KR WACEGF2A0KR WACEGF2A60KR	WACEGF3A10KR WACEGF3A0KR WACEGF3A60KR	WACEGF2AHDOKR	WACEGF3AHDOKR	
Rated current	1500 / 3000 / 6000 A AC	1500 / 3000 / 6000 A AC	1500 / 3000 / 6000 A AC	3000 A AC		
Frequency	40 Hz10 kHz			10 Hz20 kHz		
Max. diameter of	380 mm	250 mm	140 mm	290 mm	145 mm	
measured conductor	300 111111	230 111111	140 111111	290 111111	145111111	
Minimum accuracy	1%			0,5%		
Battery power	-			_		
Lead length	2.5 m			2.5 m		
Measurement category	IV 600 V			IV 600 V		
Ingress protection	IP67			IP65		





page 4 / 9 sonel.com

SONEL ANALYSIS

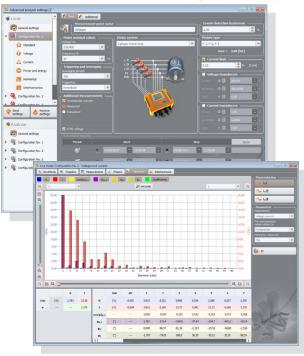
Sonel Analysis software – application delivered as standard accessory, indispensable for working with PQM-series analyzers. Depending on the mating instrument used, the software enables:

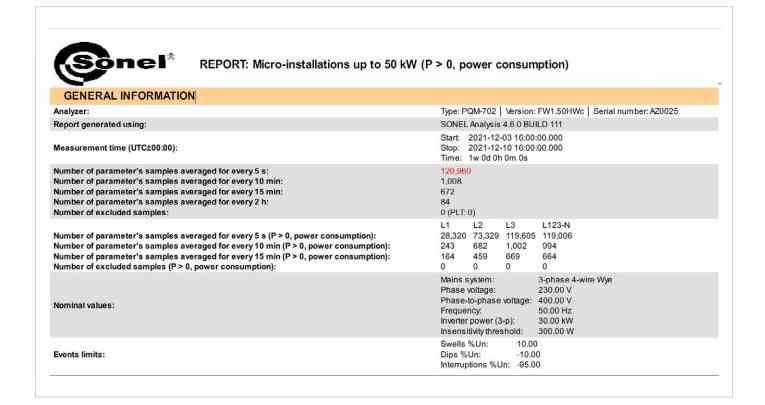
- · analyzer configuration,
- · data reading from logger,
- preview of network parameters in real time (with capability of reading via GSM modem),
- deletion of data in the analyzer,
- · data presentation in tables,
- · data presentation in charts,
- data analysis and generating reports in compliance with standard EN 50160 (reports) and other user defined reference conditions also for PV micro-installations up to 50 kW, a breakdown for active power states P>0, P<0 and P=0 and taking into account the graphs Q₁=f(U₁/U₂) and cosφ=f(P/P₂),
- · independent support of multiple analyzers,
- analyzer firmware updates.

The software enables readout of selected parameters and their visualization in real time. These parameters are measured independently from the registration saved on the memory card. The user can view:

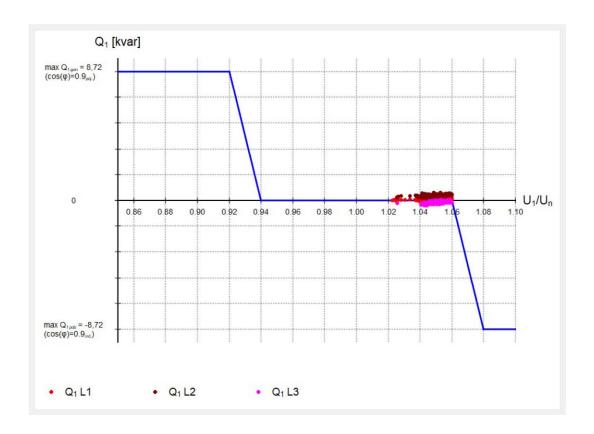
- charts of voltage and current progression (oscilloscope),
- · charts of voltage and current over time,
- · phasor diagram,
- · measurements of multiple parameters,
- harmonics and harmonic powers (estimating the direction of harmonics),
- · interharmonics.

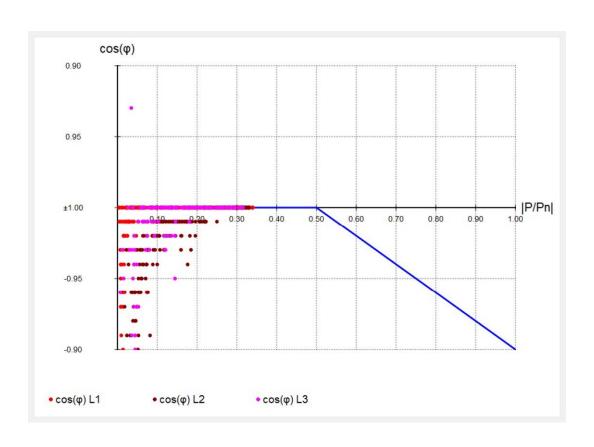






page 5 / 9 sonel.com





page 6 / 9 sonel.com

Standard accessories



3 x crocodile clip, black, 1 kV, 20 A WAKROBL20K01

2 x crocodile clip, red, 1 kV, 20 A



Crocodile clip, blue, 1 kV, 20 A WAKROBU20K02

Crocodile clip, yellow, 1 kV, 20 A WAKROYE20K02



4 x F-3A flexible clamp (Ø=120 mm) 3 kA

WACEGF3AOKR



Test lead with banana plugs; 1 kV; 2.2 m; black

WAPRZ2X2BLBBL1

L2 WAPRZ2X2BLBBL2

WAPRZ2X2BLBBL3



Test lead with banana plugs; 1 kV; 2.2 m

blue WAPRZ2X2BUBB

yellow-green WAPRZ2X2YEBB



4 x magnetic voltage adapter - set

WAADAUMAGKPL



Li-Ion rechargeable battery 11.1 V 3.4 Ah

WAAKU15



AC-16 line splitter

WAADAAC16



Touchscreen pen

WAPOZTPEN



Storage & carrying

L-4 carrying case WAFUTL4





Power supply

Z-7 power supply WAZASZ7

AZ-2 power adapter (IEC C7 plug / banana plugs) WAAZAAZ2

230 V power cord (IEC C7 plug) WAPRZLAD230

Battery charging cable for 12 V car sockets WAPRZLAD12SAM



Data transfer and analysis

USB cable

Sonel Analysis software WAPROANALIZA4





Factory calibration certificate





page 7 / 9 sonel.com

Optional accessories



F-1A flexible clamp (Φ=360 mm)

1.5 kA: WACEGF1A10KR 3 kA: WACEGF1A0KR 6 kA: WACEGF1A60KR



F-2A flexible clamp (Φ=235 mm)

1.5 kA: WACEGF2A10KR 3 kA: WACEGF2A0KR 6 kA: WACEGF2A60KR



F-3A flexible clamp (Φ=120 mm)

1.5 kA: WACEGF3A10KR 3 kA: WACEGF3A0KR 6 kA: WACEGF3A60KR



C-4A clamp (Ø 52 mm) 1000 A AC

WACEGC4AOKR



C-5A clamp (Ø 39 mm) 1000 A AC/DC

WACEGC5AOKR



C-6A clamp (Ø 20 mm) 10 A AC

WACEGC6AOKR



C-7A clamp (Ø 24 mm) 100 A AC

WACEGC7AOKR



L2 carrying case for clamps

WAWALL2



Magnetic voltage adapter

black WAADAUMAGKBL blue WAADAUMAGKBU



Pin probe, blue 1 kV (banana socket)

black / blue / red / yellow WASONBLOGB1 WASONBUOGB1 WASONREOGB1 WASONYEOGB1



ASX-1 piercing adapter (4 pcs)

WAADAPRZASX1KPL



Voltage adapter with M4/M6 thread (5 pcs)

WAADAM4M6



Flat test clip (grip - banana socket) (5 pcs)

WASONCGB1KPL



Test clips with steel jaws (5 pcs)

WASONKGB1KPL



Adapter for control terminals (5 pcs)

WAADAPRZKPL1





AGT-16C threephase socket adapter 16 A / 32 A (PEN)

WAADAAGT16C WAADAAGT32C



AGT-16P threephase socket adapter 16 A / 32 A

WAADAAGT16P WAADAAGT32P



Cover with a magnetic strip (universal)

WAPOZUCH8





AGT-63P threephase socket adapter 63 A

WAADAAGT63P





AGT-16T industrial socket adapter 16 A / 32 A

WAADAAGT32T



Calibration certificate with accreditation

page 8 / 9 sonel.com





PQM-710



PQM-707



PQM-700



Portable Class S analyzer for basic and long term analysis

Stand alone Class S mains network analyzer for fast diagnosis

Class A high accuracy mains network analyzer

Top class of mains network analyzers with transients capture



Get to know the instrument before buying



www.sonel.com



Expand your capabilities with additional accessories

page 9 / 9 sonel.com